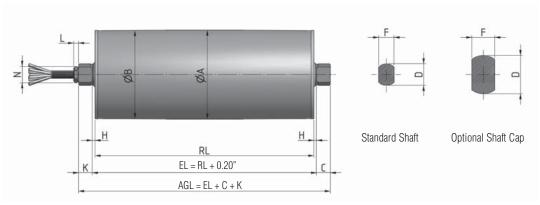



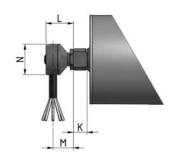
Motorized Pulley 80LS Ø 3.21 in. (80 mm), with steel helical gearbox



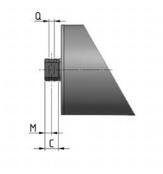
Standard Motorized Pulley with straight stainless steel connector



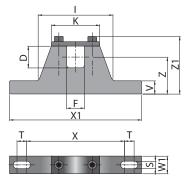
Idler Pulley



Standard shaft with stainless steel elbow connector

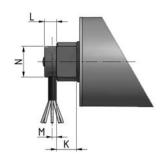


Cross-drilled and threaded shaft.



MC = Mounting bracket center-to-center spacing = RL + 0.59"

Mounting bracket



Shaft cap with stainless steel elbow connector

Motorized Pulley 80LS



Ø 3.21 in. (80 mm), with steel helical gearbox

Dimensions for Motorized Pulley 80LS														
Type/Option A B C D E F G H K L M N Q											T			
	in	in	in	in	in	in	in	in	in	in	in	in	in	in
Standard shaft with ss straight connector	3.21	3.17	0.49	0.67		0.53		0.1	0.49	0.18		0.59		
Standard shaft with ss elbow connector									0.49	0.98	0.73	1.1		
Cross-drilled and threaded shaft			0.49								0.25		M6	
Shaft cap with ss elbow connector				1.38		0.83			0.71	0.43	0.16	1.1		

Revised Dimensions for options

The following options increase the minimum roller length (RL)

Option	Optional RL min.
Electromagnetic brake	Standard RL min. + 1.97in
Encoder	Standard RL min. + 1.97in

	Dimensions, materials, and weights for Mounting Brackets															
Motorize Pulley	d Standard Material	Optional Material	D [in]	F [in]	l [in]	K [in]	S [in]	T [in]	V [in]	W1 [in]	X [in]	X1 [in]	Z [in]	Z1 [in]	Thread	Weight [lbs]
80LS	Aluminum	Stainless steel	0.67	0.53	2.24	1.50	0.26	0.35	0.47	0.39	2.83	4.06	1.38	2.17	M6	0.3/0.5

Standard weights for Motorized Pulley 80LS															
Power HP	Poles		Standard weight [lbs] for standard RL [in]												
nr		7.87	9.84	11.81	13.78	15.75	17.72	19.69	21.65	23.62	25.59	27.56	31.5	35.43	39.37
0.027	8		7.5	8.5	9.5	10.5	11.5	12.5	13.5	14.5	15.5	16.5	17.5	18.5	19.5
0.047	4	6.0	7.0	8.0	9.0	10.0	11.0	12.0	13.0	14.0	15.0	16.0	17.0	18.0	19.0
0.09	4		7.5	8.5	9.5	10.5	11.5	12.5	13.5	14.5	15.5	16.5	17.5	18.5	19.5
0.03	2	6.0	7.0	8.0	9.0	10.0	11.0	12.0	13.0	14.0	15.0	16.0	17.0	18.0	19.0
0.16	2		7.5	8.5	9.5	10.5	11.5	12.5	13.5	14.5	15.5	16.5	17.5	18.5	19.5